

ANGULAR PNEUMATIC GRIPPERS 180° SERIES DIRECTCONNECT™

WITH SPRING ASSIST

No Adaptor Plates Required





- Highly Configurable Modular Construction, Exclusive DIRECTCONNECT™ Technology
- Full Jaw Opening (180°) Allows Part to be Direct Fed into Gripper, Eliminating One Additional Motion
- Fail Safe Operation-Internal Spring to Maintain Gripper Force if Gripper Loses Air Pressure
- Compact Design for Use in Confined Spaces
- Shielding to Repel Chips for Use in Harsh Environments
- Repeatability ±0.05 mm (0.002") and Accuracy of ±0.07 mm (0.0028")
- Up to 5 Million Cycles in Typical Applications and 10 Million with Maintenance
- Temperature Rating from -35 to 80°C (-30 to 180°F)
- System Requires 4 to 7 bar (60 to 100 psi)
 Dry Filtered (40 Microns or Better)
 Air Supply
- Accessory Equipment Required—
 4-Way 2-Position Pneumatic Control Valve

PNEUMATIC SPECIFICATIONS IMPERIAL METRIC

Pressure Operating Range: 4 to 7 bar

(60 to 100 psi)

Cylinder Type: Double acting

Dynamic Seals: Internally lubricated Buna-N **Valve Required to Operate:** 4-way, 2-position

AIR QUALITY REQUIREMENTS

Air Filtration: 40 Micron or better **Air Lubrication:** Not necessary*

Air Humidity: Low moisture content (dry)

TEMPERATURE OPERATING RANGE

Buna-N Seals (Standard): -35 to 80°C (-30 to 180°F) FKM Seals (Optional): -30 to 150°C (-20 to 300°F)

MAINTENANCE SPECIFICATIONS

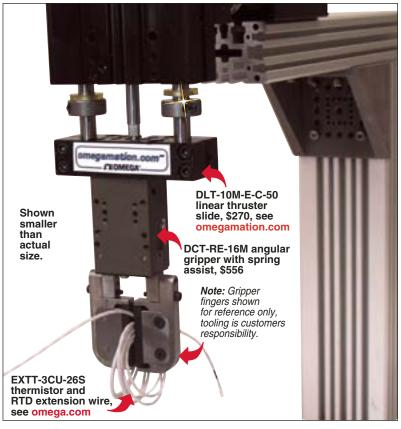
Expected Life Normal Application:

5 million cycles w/preventative maintenance 10+ million cycles*

Field Repairable: Yes


Seal Repair Kits Available: Yes

* Addition of lubrication will greatly increase service life.



MOUNTING INFORMATION

Grippers Can be Mounted and Operated in Any Orientation



PRODUCT FEATURES

Gripper Attachment

Gripper mounting from side or bottom

FKM Seals

FKM seals for high temperatures -30 to 150°C (-20 to 300°F) are optional

Quality Components

Made from aluminum alloy anodized with PTFE impregnation. The gripper's main components are made of heat treated steel.

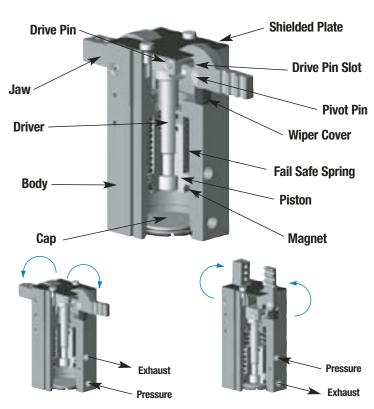
Inductive Sensor Mounting Kit

Accessory (SD) in order to sense jaw position. Comes with 2 holders for tubular sensors and 2 adjustable flags (except size -12).

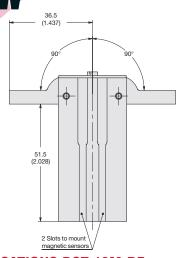


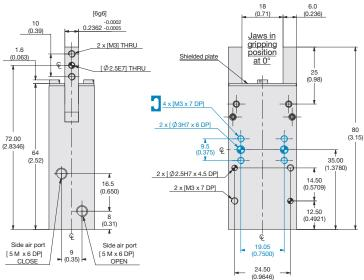
OPERATING PRINCIPLE

- A Double Acting Piston, with a Ring Magnet for Magneto Resistive Sensing, is Connected to a Fork Driver on Which 2 Drive Pins are Fixed
- Jaw Rotation is Synchronized with the Drive Pin-Jaw Assembly
- Sliding in These Slots, Drive Pins Convert Vertical Motion of the Piston into Rotating Opposite Synchronous Motion of Both Jaws
- Each Jaw Has a Useful Rotation Stroke of 90°, Between the 90° Open Position and the 0° Gripping Position, Plus a Gripping Over-Stroke of Approximately 1.5° Before Reaching the Fully Gripped Position; Jaws Have to be Designed for a 0° Gripping Position (Parallel Jaws)
- The Fail Safe Spring Allow the Gripper to Retain the Component Should the Air Supply Fail or for the Gripper to be Used in Single Acting Mode



DCT-12M-RE DIRECTCONNECT™





SPECIFICATIONS DCT-12M-RE

Total Rated Grip Force, F @ 7 bar (100 psi) L = 25 mm (1") @ 0°: 40 N (9 lb)

Stroke: 90° of stroke for each finger

Weight: 0.12 Kg (0.26 lb)

Pressure Range: 4 to 7 bar (60 to 100 psi)

Cylinder Bore Ø: 12 mm (0.472") **Displacement:** 1.92 cm³ (0.117 in³)

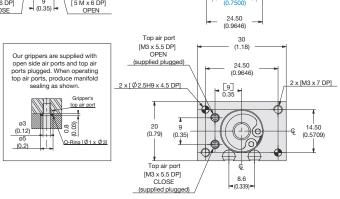
TEMPERATURE RANGE

Standard Seals: -35 to 80°C (-30 to 180°F) FKM Seals: -30 to 150°C (-20 to 300°F) Actuation Open/Close: 0.08/0.05 sec Accuracy: ± 0.07 mm ($\pm 0.0028^{\circ}$) Repeatability: ± 0.05 mm ($\pm 0.002^{\circ}$) Valve Required to Actuate Single Acting:

3-way, 2-position

Valve Required to Actuate Double Acting:

4-way, 2-position



Dimensions: mm (in)

Notes: Directconnect[™] dimensions are shown in blue. Jaws have to be designed for a 0° gripping position (parallel jaws).

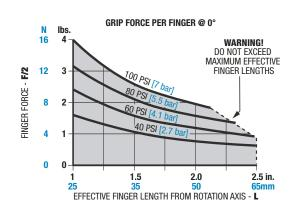
Jaws will close 1.5° past parallel. To limit shocks at the end of an opening or closing stroke, it is highly recommended to design jaws with minimal inertia (as light and short as possible).

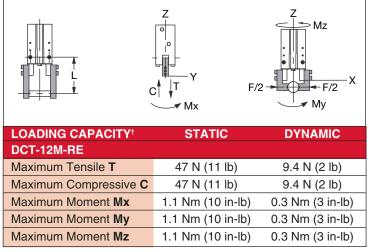
Flow Controls make it possible to reduce the rotation speed and are highly recommended.

UNLESS OTHERWISE NOTED ALL TOLERANCES ARE AS SHOWN BELOW

0.1100		/	0_0 /		
Ç	$\Rightarrow \phi$	igoplus	Imperial in	Metric [mm]	
Dimensions are symmetrical about	Third Angle Projection	Metric Threads Course Pitch	$0.00 = \pm 0.0$ $0.000 = \pm 0.005$ $0.0000 = \pm 0.0005$	$[0.0] = [\pm 0.25]$ $[0.0] = [\pm 0.13]$ $[0.00] = [\pm 0.013]$	

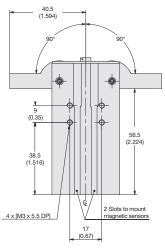
LOADING INFORMATION

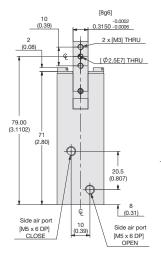


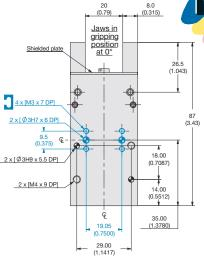


[†] Capacities are per set of jaws and are not simultaneous.

DCT-16M-RE DIRECTCONNECT™







SPECIFICATIONS DCT-16M-RE

Total Rated Grip Force, F @ 7 bar (100 psi) L = 25 mm (1") @ 0°: 87 N (19 lb)

Stroke: 90° of stroke for each finger

Weight: 0.20 Kg (0.44 lb)

Pressure Range: 4 to 7 bar (60 to 100 psi)

Cylinder Bore Ø: 16 mm (0.630") **Displacement:** 4.12 cm³ (0.251 in³)

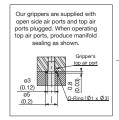
TEMPERATURE RANGE

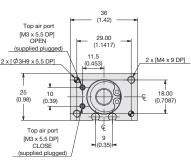
Standard Seals: -35 to 80°C (-30 to 180°F) FKM Seals: -30 to 150°C (-20 to 300°F) Actuation Open/Close: 0.15/0.12 sec Accuracy: ±0.07 mm (±0.0028") Repeatability: ±0.05 mm (±0.002") Valve Required to Actuate Single Acting:

3-way, 2-position

Valve Required to Actuate Double Acting:

4-way, 2-position





Dimensions: mm (in)

Notes: Directconnect[™] dimensions are shown in blue. Jaws have to be designed for a 0° gripping position (parallel jaws).

Jaws will close 1.5° past parallel. To limit shocks at the end of an opening or closing stroke, it is highly recommended to design jaws with minimal inertia (as light and short as possible).

Flow Controls make it possible to reduce the rotation speed and are highly recommended.

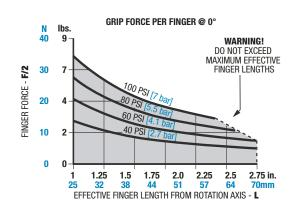
UNLESS OTHERWISE NOTED ALL TOLERANCES ARE AS SHOWN BELOW

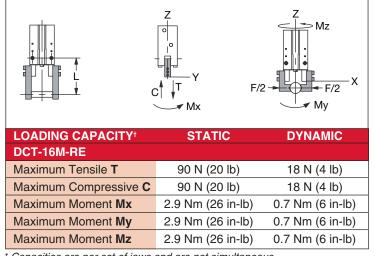
Dimensions are symmetrical about centerline

Third Angle Projection Metric Threads Course Pitch Imperial in $0.00 = \pm 0.0$ $0.000 = \pm 0.005$ $0.0000 = \pm 0.0005$

Metric [mm][0.0] = [±0.25]
[0.0] = [±0.13]
[0.00] = [±0.013]

LOADING INFORMATION

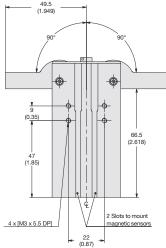




[†] Capacities are per set of jaws and are not simultaneous.

NEW

DCT-20M-RE DIRECTCONNECT™



SPECIFICATIONS DCT-20M-RE

Total Rated Grip Force, F @ 7 bar (100 psi)

L = 25 mm (1") @ 0°: 141 N (32 lb) **Stroke**: 90° of stroke for each finger

Weight: 0.33 Kg (0.73 lb)

Pressure Range: 4 to 7 bar (60 to 100 psi)

Cylinder Bore Ø: 20 mm (0.787") **Displacement:** 7.92 cm³ (0.483 in³)

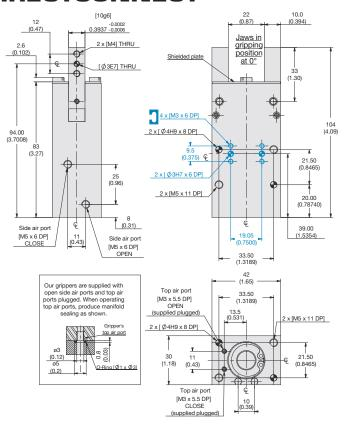
TEMPERATURE RANGE

Standard Seals: -35 to 80°C (-30 to 180°F) FKM Seals: -30 to 150°C (-20 to 300°F) Actuation Open/Close: 0.20/0.14 sec Accuracy: ±0.08 mm (±0.003") Repeatability: ±0.05 mm (±0.002") Valve Required to Actuate Single Acting:

3-way, 2-position

Valve Required to Actuate Double Acting:

4-way, 2-position



Dimensions: mm (in)

Notes: Directconnect[™] dimensions are shown in blue. Jaws have to be designed for a 0° gripping position (parallel jaws).

Jaws will close 1.5° past parallel. To limit shocks at the end of an opening or closing stroke, it is highly recommended to design jaws with minimal inertia (as light and short as possible).

Flow Controls make it possible to reduce the rotation speed and are highly recommended.

UNLESS OTHERWISE NOTED ALL TOLERANCES ARE AS SHOWN BELOW

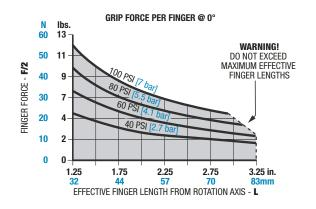
<u> </u>
Dimensions are
symmetrical about
centerline

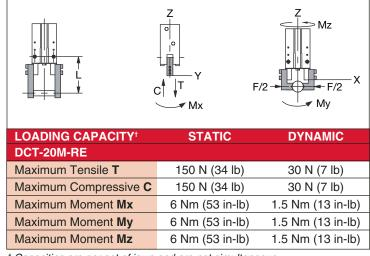


Metric Threads Course Pitch Imperial in $0.00 = \pm 0.0$ $0.000 = \pm 0.005$ $0.0000 = \pm 0.0005$

Metric [mm] $[0.0] = [\pm 0.25]$ $[0.0] = [\pm 0.13]$ $[0.00] = [\pm 0.013]$

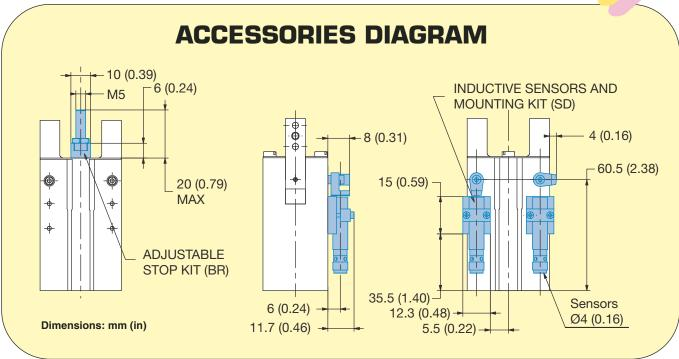
LOADING INFORMATION





[†] Capacities are per set of jaws and are not simultaneous.





To Order (Spe	ecify Model Numbe	er)	AVAILABLE FOR FAST DE	LIVERY!
MODEL NO.	PRICE	DESCRIPTION		FORCE N (lb)
DCT-12M-RE	\$507	180° Series angular gripper with spring assist, 18 mm (0.71") jaw opening		40 (9)
DCT-16M-RE	556	180° Series angular gripper with spring assist, 20 mm (0.79") jaw opening 87		87 (19)
DCT-20M-RE	631	180° Series angular gripper with spring assist, 22 mm (0.87") jaw opening 141 (141 (32)

Note: Sensor and cable sold separately. Inductive sensor not available on DCT-12M-RE.

Ordering Example: DCT-12M-RE, 180° Series pneumatic angular gripper with spring assist, 18 mm (0.71") jaw opening and gripper force of 40 N (9 lb), \$507. See air fittings for M5 threaded flow control valve, highly recommended due to jaw closing 1.5° past parallel. Suggested accessories include two PNP magneto resistive sensors with short 90° barrel, OHSP-011, \$63 each and BR-CT-16, adjustable stop kit, \$31. Quick disconnect sensors will require cable CABL-013, with 5 m (16') length, \$26 each. See accessory table below. DCT-16M-RE, 180° Series pneumatic angular gripper with spring assist, 20 mm (0.79") jaw opening and gripper force of 87 N (19 lb), \$556. See air fittings for M5 threaded flow control valve, highly recommended due to jaw closing 1.5° past parallel. Suggested accessories include two PNP inductive quick disconnect sensors, OISP-014, \$114 each with two mounting kits, SD-CT-16, \$46 and BR-CT-16, adjustable stop kit, \$31. Quick disconnect sensors will require cable, CABL-013, with 5 m (16') length, \$26 each. See accessory table below. CAD file available at omegamation.com.

ACCESSORIES

MODEL NO.	PRICE	QUANTITY	DESCRIPTION
OISP-014	\$114	1 or 2	4 mm PNP inductive sensor with quick disconnect
OISN-014	114	1 or 2	4 mm NPN Inductive sensor with quick disconnect
OHSP-017	63	1 or 2	PNP magneto resistive sensor long barrel with quick disconnect
OHSN-017	63	1 or 2	NPN magneto resistive sensor long barrel with quick disconnect
OHSP-011	63	1 or 2	PNP magneto resistive sensor short 90° barrel with quick disconnect
OHSN-011	63	1 or 2	NPN magneto resistive sensor short 90° barrel with quick disconnect
CABL-010	23	1 or 2	Quick disconnect cable 2 m (6') in length
CABL-013	26	1 or 2	Quick disconnect cable 5 m (16') in length
BR-CT-12	31	1	Adjustment stop kit (1 stop and 1 shielded plate) for DCT-12M-RE
BR-CT-16	31	1	Adjustment stop kit (1 stop and 1 shielded plate) for DCT-16M-RE
BR-CT-20	36	1	Adjustment stop kit (1 stop and 1 shielded plate) for DCT-20M-RE
SD-CT-16	46	1 or 2	Inductive sensor mounting kit for DCT-16M-RE
SD-CT-20	46	1 or 2	Inductive sensor mounting kit for DCT-20M-RE

omega.co.uk®

Your One-Stop Source for Process Measurement and Control!

www.omega.co.uk



UNITED STATES

www.omega.com 1-800-TC-OMEGA Stamford, CT.

CANADA

www.omega.ca Laval(Quebec) 1-800-TC-OMEGA

GERMANY

www.omega.de
Deckenpfronn, Germany
0800-8266342

UNITED KINGDOM

Freephone 0800 488 488 | International +44(0) 161 777 6622 | Fax +44(0) 161 777 6622

www. omega.co.uk Manchester, England 0800-488-488 +44-(0)161-777-6611

FRANCE

www.omega.fr 0800-466-342

BENELUX

www.omega.nl 0800-099-33-44



Sales@omega.co.uk

More than 100,000 Products Available!

Temperature

Calibrators, Connectors, General Test and Measurement Instruments, Handheld Instruments for Temperature Measurement, Ice Point References, Indicating Labels, Crayons, Cements and Lacquers, Infrared Temperature Measurement Instruments, Recorders, Relative Humidity Measurement Instruments, PT100 Probes, PT100 Elements, Temperature & Process Meters, Timers and Counters, Temperature and Process Controllers and Power Switching Devices, Thermistor Elements, Probes and Assemblies, Thermocouples, Thermowells and Head and Well Assemblies, Transmitters, Thermocouple Wire, RTD Probes

Flow and Level

Air Velocity Indicators, Doppler Flowmeters, Level Measurement, Magnetic Flowmeters, Mass Flowmeters, Pitot Tubes, Pumps, Rotameters, Turbine and Paddle Wheel Flowmeters, Ultrasonic Flowmeters, Valves, Variable Area Flowmeters, Vortex Shedding Flowmeters

pH and Conductivity

Conductivity Instrumentation, Dissolved Oxygen Instrumentation, Environmental Instrumentation, pH Electrodes and Instruments, Water and Soil Analysis Instrumentation

Data Acquisition

Communication Products and Converters, Data Acquisition and Analysis Software, Data Loggers Plug-in Cards, Signal Conditioners, USB, RS232, RS485, Ehernet and Parallel Port Data Acquisition Systems, Wireless Transmitters and Receivers

Pressure, Strain and Force

Displacement Transducers, Dynamic Measurement Force Sensors, Instrumentation for Pressure and Strain Measurements, Load Cells, Pressure Gauges, Pressure Reference Section, Pressure Switches, Pressure Transducers, Proximity Transducers, Regulators, Pressure Transmitters, Strain Gauges, Torque Transducers, Valves

Heaters

Band Heaters, Cartridge Heaters, Circulation Heaters, Comfort Heaters, Controllers, Meters and Switching Devices, Flexible Heaters, General Test and Measurement Instruments, Heater Hook-up Wire, Heating Cable Systems, Immersion Heaters, Process Air and Duct, Heaters, Radiant Heaters, Strip Heaters, Tubular Heaters