# **HIGH TEMPERATURE AIR DUCT HEATERS**

ADH and ADHT Series Starts at



Series ADH Outlet **Air Temperatures** to 426°C (800°F)

Series ADHT Outlet Air Temperatures to 648°C (1200°F)

✓ 5 to 270 kW

✓ 480V, 3 Phase

✓ 0.475" Dia. Tubular Elements

# **APPLICATIONS**

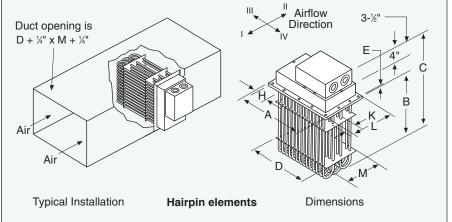
Heating air for various drying/ curing operations up to 648°C (1200°F) air temperature, heat treating, re-heating or dehumidification, and other similar air heating applications.

# **FEATURES**

Rugged construction. Sturdy 0.475" diameter tubular elements mounted to a heavy ¼ or ¾" thick steel flange. Terminal housing made of 18 gage aluminized steel. Element support plates of 16 gage aluminized steel are held in place by stainless steel support rods. High temperature units have the

ADH-005/480V/3P, \$993 shown smaller than actual size





additional feature of stainless steel material for the 3" insulation housing and element support plate—all of which provides superior rigidity, strength and reliability.

Long life metal sheath tubular elements—Corrosion/oxidation resistant sheath. High grade Incoloy sheath material for excellent corrosion/oxidation resistance at high operating temperatures.

# **MOST POPULAR MODELS HIGHLIGHTED!**

#### To Order (Specify Model Number) ADH-Low-Medium Temperature (30 W/in<sup>2</sup>) **Dimensions - Inches** No. No. Wt. kW C В Ε н K M Elem. Circ. A Model No. **Price** lbs 5% 28% 2½ 3½ 11% ADH-005/480V/3P \$993 5 20% 1/4 91/2 3 8 1/4 1/4 ADH-010/480V/3P 10 7% 20% 28% 6 31/2 31/2 11% 9% 6 1112 15 1 9% 20% 28% 9 ADH-015/480V/3P 25 15 8 3 31/2 11% 9½ 1 1291 20 11% 20% 28% 10 1/4 23/4 31/2 11% 91/2 12 1 ADH-020/480V/3P 1658 35 25 13% 20% 28% 12 1/4 31/4 3½ 11% 91/2 15 1 ADH-025/480V/3P 2030 40 20% % % 33/4 3½ 18 30 15% 281/4 14 11% 9½ ADH-030/480V/3P 2402 55 1 % 41/4 3½ 21 35 17% 20% 281/4 16 11% 91/2 1 ADH-035/480V/3P 2858 65 3% 24 2 ADH-040/480V/3P 40 19% 20% 281/4 18 43/4 3½ 11% 9½ 3265 70 20% 281/4 3/8 91/2 27 2 ADH-045/480V/3P 45 21% 20 51/4 31/2 11% 3668 80 50 23% 20% 281/4 20 % 5¾ 3½ 11% 9½ 30 2 ADH-050/480V/3P 4024 90 2 27% 281/4 26 % 20% 31/2 ADH-060/480V/3P 60 41/2 11% 9½ 36 4481 105 100 43% 20% 281/4 42 3/8 5% 3½ 11% 60 5 ADH-100/480V/3P 175 91/2 5597 162 39% 35 42% 38 3% 4% 3½ 11% 91/2 54 6 ADH-162/480V/3P 8638 185 ADH-216F/480V/3P 72 14045 216 27% 35 42% 26 3/8 41/2 3% 20 18% 6 240 42% 3/8 20 8 16903 270 33% 35 32 51/2 3% 18% 90 ADH-270F/480V/3P 300

Ordering Example: ADH-035/480V/3P is a 21-element, 3-phase, 480V high temperature air duct heater, \$2858.

Refer to J-5 for application data.

Low watt density resistor wire. Watt density on the heating coil is designed for low watt density operation by increasing the coil diameter, gage and length of resistance wire to give maximum surface area and low operating coil surface temperature—providing longer coil life.

Easy element replacement. Individual elements are mechanically fastened to the flange permitting convenient, easy replacement.

Low wiring compartment

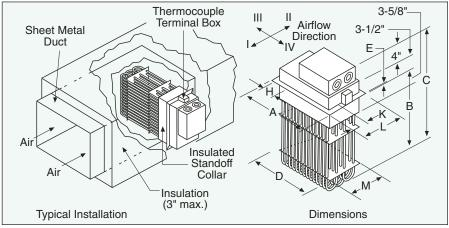
temperatures. Made possible by the addition of a one-inch thick blanket of insulation in the terminal box—allows use of low temperature field wiring instead of expensive high temperature busbars and wire. High temperature units include additional three inches of insulation to help reduce duct heat losses

Easy access to simplified field wiring terminals. Terminal housing is completely removable for maximum access to field wiring terminals. Individual terminal blocks with threaded stud type terminals are provided for each circuit to permit quick positive attachment of circuit wiring conductors.

**Dirt/dust resistant terminal housing.** Terminal housing made of solid heavy gauge aluminized steel rather than perforated metal to resist dirt and dust accumulation on the electrical connections and thus provide longer service life.



ADHT-005/480V/3P, \$1463 shown smaller than actual size



Flange mounting gasket. Packed separately with each duct heater to

minimize leakage between the flange and air duct.

# MOST POPULAR MODELS HIGHLIGHTED!

#### To Order (Specify Model Number) ADHT-High Temperature (20 W/in<sup>2</sup>) **Dimensions - Inches** Wt. No. No. kW н В D М A C Е Κ Elem. Circ. Model No. **Price** lbs 5% 20% 28% 4 1/4 21/2 3½ 11% 91/2 ADHT-005/480V/3P \$1463 10 5 10 7% 28% 6 1/4 31/2 31/2 6 ADHT-010/480V/3P 1589 20% 111% 91% 20 1 15 9% 20% 28% 8 1/4 3 31/2 11% 9½ 9 1 ADHT-015/480V/3P 1725 30 28% 23/4 12 ADHT-020/480V/3P 20 11% 20% 10 1/4 31/2 9½ 1 2073 40 11% 25 13% 20% 28% 31/4 31/2 15 ADHT-025/480V/3P 2354 12 11% 91/2 1 50 30 15% 20% 281/4 14 % 33/4 31/2 11% 91% 18 ADHT-030/480V/3P 2794 65 1 11% 35 17% 20% 281/4 16 3% 41/4 3½ 91/2 21 1 ADHT-035/480V/3P 3324 80 40 19% 20% 281/4 18 % 43/4 31/2 11% 91/2 24 2 ADHT-040/480V/3P 3796 90 3% 3½ 27 45 21% 20% 281/4 20 51/4 11% 91/2 ADHT-045/480V/3P 4261 100 50 23% 20% 281/4 22 3/8 53/4 31/2 11% 9½ 30 2 ADHT-050/480V/3P 4677 110 2 % ADHT-060/480V/3P 60 20% 26 31/2 5206 27% 281/4 4½ 11% 9½ 36 130 80 35% 20% 281/4 34 3/8 4% 31/2 11% 9½ 48 4 ADHT-080/480V/3P 5881 175 90 39% 20% 38 3/8 4% 31/2 54 5 ADHT-090/480V/3P 6195 200 281/4 11% 91/2 5 ADHT-100/480V/3P 100 43% 20% 281/4 42 3/8 5% 31/2 11% 9½ 60 6510 220 4 120 27% 35 42% 26 % 41/2 31/2 11% 9½ 36 ADHT-120/480V/3P 8243 205 160 4% 48 8 ADHT-160/480V/3P 270 35% 35 42% 34 3/8 3½ 11% 9½ 9915 180 39% 35 42% 38 4% 31/2 11% 91/2 54 6 ADHT-180/480V/3P 10815 305 240 27% 35 3% 72 ADHT-240F/480V/3P 42% 26 3/8 41/2 20 18% 8 17590 400

Ordering Example: ADHT-020/480V/3P is a 12-element, 3-phase, 480V high temperature air duct heater, \$2073.

Refer to J-5 for application data.

All ADHT models come with K type overtemp thermocouple.

# HIGH TEMPERATURE AIR DUCT HEATERS

# **APPLICATION GUIDE**

Selecting heater size. Refer to Technical Section for examples on determining kW requirements. For quick estimating purposes, the following formula may be used for standard conditions (includes 1.2 safety factor):

kW = CFM x temp. diff/2500

Maximum work temperature. Types ADH and ADHT process air heaters can generally be used at the following maximum temperature shown, provided the minimum air velocity is maintained uniformly through the heater:

Air Velocity (ft/sec)	Max. Outlet Air Temp. °F	
	ADH	ADHT
4	800	1050
9	800	1100
16	800	1150
25	800	1200
36	800	1200

**Application assistance.** OMEGALUX sales/application engineers are available to assist you in the design or selection of equipment.

# INSTALLATION MOUNTING TIPS

**Low temperature duct heaters** can be fastened directly to the sheet metal duct work with bolts or sheet metal screws.

High temperature duct heaters are generally mounted to a field fabricated stand off collar from the ductwork to position the heater such that the 3" insulation housing is in the same plane as the duct insulation.

All heaters can be mounted in any position; top, side or bottom (preferred) entry. Minimum duct size is A or L dimension plus %" and B dimension plus 1%".

Provide adequate heater support.
Consideration should be given to installing hangers or some other means of heater support whenever there is

any question about the ability of the ductwork to support the heater weight.

## Overtemperature protection.

All heaters should include an overtemperature (overheat) control whose temperature sensing element is located on the air discharge side of the heater as close to the heater as is practical. High temperature ADHT units include an overtemperature (Type K) thermocouple as standard.

**Additional protection** can be achieved by installing an air flow or pressure differential switch to protect the heater against low air flow conditions.

Operation controls. Selection of these controls, thermostat, SCR units, contactors etc., depends on the degree of accuracy required, reliability, electrical rating of heater and economic considerations. (Refer to Control Section—P).

Field power & control circuit wiring. Must be capable of carrying the electrical load and be protected by overcurrent protective devices, such as fusing, circuit breakers or ground fault detection in accordance with the requirements of the NEC and local codes as applicable.

**Tandem mounting.** Multiple heaters may be mounted in tandem with each other provided the maximum recommended outlet air temperature is not exceeded.

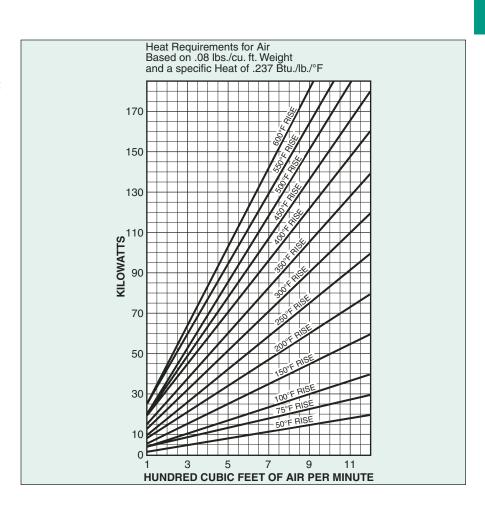
# OPTIONS AVAILABLE

Gas tight design. Achieved by the use of threaded compression fittings with fiber washers to attach heating elements to flange—prevents leakage of ducted air into terminal housing.

#### Overtemperature protection.

Thermocouple welded to the element sheath surface and wired to a terminal block can be provided for accurate overheat protection. Standard on high temperature units.

Moisture or explosion-resistant terminal housings are available for those applications requiring special terminal protection.



# omega.co.uk®

Your One-Stop Source for Process Measurement and Control!

# www.omega.co.uk



# UNITED STATES

www.omega.com 1-800-TC-OMEGA Stamford, CT.

## **CANADA**

www.omega.ca Laval(Quebec) 1-800-TC-OMEGA

### **GERMANY**

www.omega.de Deckenpfronn, Germany 0800-8266342

# **UNITED KINGDOM**

Freephone 0800 488 488 | International +44(0) 161 777 6622 | Fax +44(0) 161 777 6622

www. omega.co.uk Manchester, England 0800-488-488 +44-(0)161-777-6611

# **FRANCE**

www.omega.fr 0800-466-342

### **BENELUX**

www.omega.nl 0800-099-33-44



Sales@omega.co.uk

# More than 100,000 Products Available!

# Temperature

Calibrators, Connectors, General Test and Measurement Instruments, Handheld Instruments for Temperature Measurement, Ice Point References, Indicating Labels, Crayons, Cements and Lacquers, Infrared Temperature Measurement Instruments, Recorders, Relative Humidity Measurement Instruments, PT100 Probes, PT100 Elements, Temperature & Process Meters, Timers and Counters, Temperature and Process Controllers and Power Switching Devices, Thermistor Elements, Probes and Assemblies, Thermocouples, Thermowells and Head and Well Assemblies, Transmitters, Thermocouple Wire, RTD Probes

# Flow and Level

Air Velocity Indicators, Doppler Flowmeters, Level Measurement, Magnetic Flowmeters, Mass Flowmeters, Pitot Tubes, Pumps, Rotameters, Turbine and Paddle Wheel Flowmeters, Ultrasonic Flowmeters, Valves, Variable Area Flowmeters, Vortex Shedding Flowmeters

# pH and Conductivity

Conductivity Instrumentation, Dissolved Oxygen Instrumentation, Environmental Instrumentation, pH Electrodes and Instruments, Water and Soil Analysis Instrumentation

# Data Acquisition

Communication Products and Converters, Data Acquisition and Analysis Software, Data Loggers Plug-in Cards, Signal Conditioners, USB, RS232, RS485, Ehernet and Parallel Port Data Acquisition Systems, Wireless Transmitters and Receivers

# Pressure, Strain and Force

Displacement Transducers, Dynamic Measurement Force Sensors, Instrumentation for Pressure and Strain Measurements, Load Cells, Pressure Gauges, Pressure Reference Section, Pressure Switches, Pressure Transducers, Proximity Transducers, Regulators, Pressure Transmitters, Strain Gauges, Torque Transducers, Valves

# Heaters

Band Heaters, Cartridge Heaters, Circulation Heaters, Comfort Heaters, Controllers, Meters and Switching Devices, Flexible Heaters, General Test and Measurement Instruments, Heater Hook-up Wire, Heating Cable Systems, Immersion Heaters, Process Air and Duct, Heaters, Radiant Heaters, Strip Heaters, Tubular Heaters